Cold Hardiness and Supercooling Capacity in the Overwintering Larvae of the Codling Moth, Cydia pomonella

Authors: Khani, Abbas, and Moharramipour, Saeid

Source: Journal of Insect Science, 10(83) : 1-12

Published By: Entomological Society of America

URL: https://doi.org/10.1673/031.010.8301

The BioOne Digital Library (<u>https://bioone.org/</u>) provides worldwide distribution for more than 580 journals and eBooks from BioOne's community of over 150 nonprofit societies, research institutions, and university Downloaded From https://siaging.biome.org/ournals/Journal-of-insect Science.org/2015 Mar 2025 Terms of Discusses High Boone Digital Library encompasses



Cold hardiness and supercooling capacity in the overwintering larvae of the codling moth, Cydia pomonella

Abbas Khani^{1a}, and Saeid Moharramipour^{b*}

Department of Entomology, Faculty of Agriculture, Tarbiat Modares University, P.O. Box 14115-336, Tehran, Iran ¹Current address: Department of Plant Protection, Faculty of Agriculture, University of Zabol, Zabol, Iran

Abstract

The codling moth, *Cydia pomonella* L. (Lepidoptera: Tortricidae), a worldwide apple pest, is classified as a freeze-intolerant organism and one of the most cold-tolerant pests. The objectives of this study were to examine the supercooling point of overwintering and non-diapausing larvae of *C. pomonella* as an index of its cold hardiness, and to assess larval mortality following 24 h exposure to extreme low temperatures ranging from -5 to -25° C. The mean (±SE) supercooling point for feeding larvae (third through fifth instars) was $-12.4 \pm 1.1^{\circ}$ C. The mean supercooling point for cocooned, non-diapausing larvae (i.e., non-feeding stages) decreased as the days that the larvae were cocooned increased and changed between $-15.1 \pm 1.2^{\circ}$ C for one to two day cocooned larvae and $-19.2 \pm 1.8^{\circ}$ C for less than five day cocooned larvae. The mean (±SE) supercooling point for other non-feeding stages containing pupae and overwintering larvae were $-19.9 \pm 1.0^{\circ}$ C and $-20.2 \pm 0.2^{\circ}$ C, respectively. Mean supercooling points of *C. pomonella* larvae were significantly lower during the winter months than the summer months, and sex had no effect on the supercooling point of *C. pomonella* larvae. The mean supercooling point of the supercooling point of *C. pomonella* larvae were significantly lower during the winter months than the summer months, and sex had no effect on the supercooling point of *C. pomonella* larvae. The mean supercooling point of the population. The supercooling point was a good predictor of cold hardiness.

Key words: codling moth, diapause, freeze-intolerant insect, low temperature Correspondence: a abbkhani@yahoo.com, b* moharami@modares.ac.ir *Corresponding author Received: 15 July 2008, Accepted: 11 April 2009 Copyright : This is an open access paper. We use the Creative Commons Attribution 3.0 license that permits unrestricted use, provided that the paper is properly attributed. ISSN: 1536-2442 | Vol. 10, Number 83 Cite this paper as:

Khani A, Moharramipour S. 2010. Cold hardiness and supercooling capacity in the overwintering larvae of the codling moth, *Cydia pomonella. Journal of Insect Science* 10:83 available online: insectscience.org/10.83

Journal of Insect Science | www.insectscience.org

Introduction

Cold hardiness and diapause are essential components of winter survival for most insects (Denlinger 1991). Insects from temperate, polar, and high-altitude environments must survive the low temperatures they encounter in their habitat, and a large literature has been developed regarding this important component of insect life histories (Sømme 1999). Cold-tolerance strategies of insects have generally been divided into two categories: freeze-tolerant insects major tolerate the formation of extra-cellular ice within the body, whereas freeze-intolerant insects avoid the lethal effects of freezing by lowering the temperature at which the spontaneous freezing of body water occurs (Baust and Rojas 1985; Zachariassen 1985). This value is termed "the supercooling point" and is experimentally determined by detecting the released latent heat of fusion as body water freezes (Sømme 1999).

The supercooling point represents the lowest temperature for freeze-intolerant lethal individuals, although death may also occur at temperatures above this point as a result of chill injury (Lee 1991; Lee and Denlinger 1985). Therefore in such instances, the supercooling point is not a reliable indicator of cold hardiness and further experiments must be carried out to determine its relationship to mortality at low temperatures (Bale et al. 1988). In addition to the supercooling point, lowest lethal temperature and lethal time have been used as indices of cold hardiness (Watanabe 2002).

The codling moth, *Cydia pomonella* L. (Lepidoptera: Tortricidae), is the most serious worldwide apple pest (Barnes 1991; Dorn et al. 1999). *C. pomonella* cause significant

economic losses in apple orchards of Iran (Rajabi et al. 1978; Akrami 1984; Saeb 1994), and it attacks other fruits including pears, quinces, apricots, plums, and walnuts. The species has been intensively studied over the last hundred years in Europe, Asia, America, and other parts of the world where it is present. C. pomonella passes the winter as a full-grown larva in diapause inside a thick, silken cocoon and is able to withstand cold temperatures (Newcomer 1920; Yothers and Carlson 1941; Siegler 1946; Geier 1963; MacPhee 1964). Studies on cold hardiness of *C. pomonella* were established from the early part of this century (Newcomer 1920; Cory and Sanders 1932; Siegler 1946; Kot 1958), and controlling C. pomonella larvae with lowtemperature storage as a quarantine treatment was studied in apples and stone fruits (Newcomer 1936; Moffitt and Albano 1972; Yokoyama and Miller 1989; Toba and Moffitt 1991). The studies of some researchers explained that C. pomonella was freezeintolerant with minimum whole body supercooling points between -25 and -30° C (Siegler 1946; Minder et al. 1984; Neven 1999). Minder et al. (1984) observed that the highest resistance to cold was when the average supercooling point was minimized. Concentrations of a known cryoprotectant, glycerol, increased concurrently with seasonal decreases in the supercooling point of C. pomonella larvae (Minder et al. 1984). However, our recent study showed that trehalose was found to be the major cryoprotectant in overwintering larvae of C. pomonella (Khani et al. 2007). Neven (1999) reported that C. pomonella might be a freezeintolerant insect with a degree of chill tolerance, but did not find a significant difference in the whole body levels of trehalose or glycerol between diapauseinduced and non-diapausing larvae of C.

pomonella. However, cold hardiness may be affected by several other factors including geographic location, environmental conditions, developmental stage, sex, and age (Sømme 1982; Turnock et al. 1990; Renault et al. 2002).

The objective of the current study was to measure the effect of feeding, season, and sex on the supercooling point. The acquired cold hardening was investigated by the quantitative assessment of supercooling points and survival at subzero temperatures.

Materials and Methods

Determination of supercooling points

The relative cold hardiness of C. pomonella larvae was examined by measuring the supercooling point using surface contact thermometry. Individuals were attached to a thermocouple (NiCr-Ni probe) using plastic glue tape. Insect-thermocouple arrangements were placed inside programmable а refrigerated test chamber (Binder GmbH Bergstr., model MK 57, Germany), whose temperature was lowered at a rate of 0.5° C/min to -30° C. Temperatures were recorded with a four-channel data logger (Testo, model 177-T4) that transferred data at 30s intervals into a computer and data was read using Comsoft 3 software. The supercooling point of each insect was recorded as the lowest reading reached before the release of latent energy, shown as a sudden increase in the temperature during an otherwise decreasing trend (Lee 1991). Generally, C. pomonella larvae in nature are able to move immediately after exiting from their cocoon even at low temperatures. Likewise, at the time of supercooling point determination, spending a few minutes for attaching the thermocouple, the specimens were able to move and show vital signs.

Effect of feeding status on supercooling points

Individuals used in this study were fieldcollected larvae from Tehran province (35° 55' N, 50° 54' E). Infested fruits were collected from the commercial apple orchards in early August 2006 and kept at cyclic regimes of temperature and a photoperiod similar to environmental conditions (cyclic regimes consisted of higher thermophase lower cryophase $(30^{\circ}C)$ and $(20^{\circ}C)$ temperatures), under a photoperiod of 16:8 L:D in a programmable refrigerated test chamber (Binder GmbH Bergstr., model MK 53, Germany). In addition, cardboard strips (which served as cocoon sites for fifth instars) were placed on top of the infested apples. The strips were removed every day, labeled, and held until desired days of development prior to treatment. Field-collected larvae were recognized to be in good health and without any infections to pathogens or parasites.

Actively feeding larvae (third through fifth instars) were obtained from infested apples in early August. Cocooned, non-diapausing larvae (fifth instars) and pupae were taken from the cardboard strips. Supercooling point measurements were recorded from 15 feeding larvae (pooled third through fifth instars), 15 non-diapausing larvae one to two days after cocooning, 10 non-diapausing larvae three to five days after cocooning, 10 non-diapausing larvae less than five days after cocooning, and 25 pupae. Data were not analyzed statistically because each stage of development was measured at separate times because of the difficulty of synchronizing the development of all stages tested.

Effect of season and sex on supercooling points

The effect of season on the supercooling point of *C. pomonella* larvae was examined for

populations from Tehran province, Iran. Larvae used in this study were collected from commercial orchards, 24 h before measuring point the supercooling and kept at environmental conditions. Supercooling points of non-diapausing larvae (fifth instars) taken from infested apple fruits were determined during August 2005. Natural diapausing (fifth instar) larvae were collected from cardboard bands which were placed around the trunks of apple trees in early September. Supercooling points of overwintering larvae were measured from September 2005 to March 2006. One day after collection, individuals were sexed and their supercooling points were determined. Male larvae could be distinguished from female larvae by the dark pigmented testicles shining through the integument of their back (Sieber and Benz 1978). For each date, supercoolingpoint measurements were determined from 20 to 40 individuals. Supercooling points were tested for normality using the Kolmogorov-Smirnov Test, a non-parametric test for the accuracy of data. The seasonal change of mean supercooling points of individuals was analyzed using one-way analysis of variance (ANOVA) with Tukey's studentized range test (honestly significant difference [HSD]) using SPSS version 13.00 for Windows. Month was the sole predictor used in the ANOVA models. The differences between the supercooling points of non-diapausing and overwintering larvae were analyzed using independent *t*-student tests. Data for sex comparisons within various dates were analyzed using the General Linear Model (GLM) Univariate procedure. For the sex comparison sex, collection date, and the interaction between sex and collection date were included in the model.

Effect of subzero temperatures on larval mortality

The effects of subzero temperatures on the survival of C. pomonella larvae were examined for both male and female fieldcollected larvae. The fifth instars larvae used in this study were collected in August 2005 (non-diapausing) and also from September to March 2006 (overwintering larvae) from Tehran province, Iran. Groups of 10 larvae (20 larvae of each sex, at each temperature, for each date) were placed into 15×150 mm glass test tubes. Test tubes containing larvae were placed into a programmable test chamber and cooled at a rate of $\approx 0.5^{\circ}$ C/min. Larvae were cooled to -5, -10, -15, -20, or -25°C. The larvae were held at these temperatures for 24 h then warmed to 25°C at a rate of 0.5°C/min and held at that temperature for 24 h. Thereafter, the numbers of live and dead larvae were counted. The larvae showing no movement were judged to be dead. A non-parametric test (Mann-Whitney U Test and Kruskal-Wallis Test) were used to test for differences in the proportionate mortality of each treatment.

The mortality data at given temperatures over the several months of testing were compared with the supercooling points of field-collected larvae (102 male and 128 female). The cumulative proportion of individual supercooling points was calculated by summing the number of larvae that supercooled at or above each 1-degree temperature step, and dividing each resulting sum by the total number of individuals measured.

Results

Effect of feeding status on supercooling points

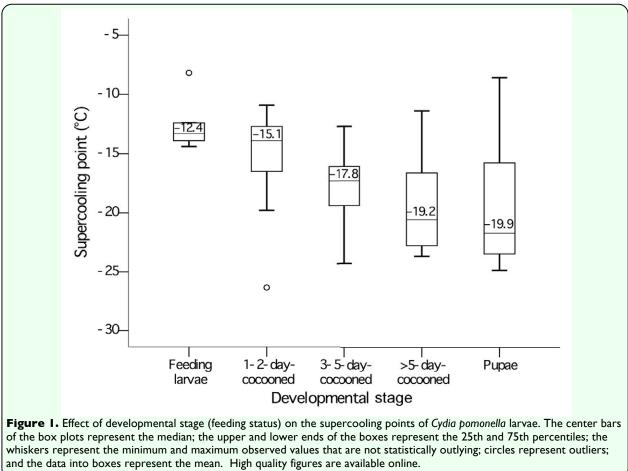
When the summer form larvae left the food source and spun a cocoon, whole body supercooling points decreased. In rank order, the mean (\pm SE) for feeding larvae (third through fifth instars), was $-12.4 \pm 1.1^{\circ}$ C; one to two day cocooned, non-diapausing larvae, $-15.1 \pm 1.2^{\circ}$ C; three to five day cocooned larvae, $-17.8 \pm 1.1^{\circ}$ C; more than five day cocooned larvae, $-19.2 \pm 1.8^{\circ}$ C; and pupae, $-19.9 \pm 1.0^{\circ}$ C (Figure 1).

Effect of season and sex on supercooling points

Diapause initiation had a significant effect on supercooling points. Non-diapausing larvae (fifth instars) had supercooling points from -8.2 to -26.4°C (mean = -16.3 ± 0.75), apart from feeding status, that were significantly

higher than those of overwintering larvae (mean = -20.2 ± 0.25) (t = 5.87; df = 231; P < 0.0001). The mean supercooling point of overwinteing larvae significantly changed over time, from September 2005 through March 2006 (F = 6.24; df = 6, 194; P < 0.0001) (Table 1). The mean supercooling point decreased $\approx 6^{\circ}$ C from August (nondiapause larvae; mean = -16.3 ± 0.75) to November 2005 (diapause larvae; mean = -22.5 ± 0.56).

The mean supercooling point of *C. pomonella* larvae was not significantly affected by sex (F = 0.00; df = 1, 224; P = 0.988) (Table 1). In addition, the interaction of sex and date was not significant (F = 0.166; df = 7, 208; P = 0.982), however, the effect of date was significant (F = 6.78; df = 7, 224; P < 0.0001) (Table 1).



Journal of Insect Science | www.insectscience.org

Effect of subzero temperatures on larval mortality

The mean percentages of mortality at -15° C/24h and -20° C/24h were significantly decreased over time, from August 2005 through March 2006 (Kruskal-Wallis Test, *P* < 0.01), the highest cold hardiness was observed from November through January (Tabel 1). At -20°C/24h, from October to February the males had a lower mortality than the females (*F* = 4.42; *df* = 1, 47; *P* = 0.043) (Table 1).

More than 98% of field-collected larvae survived at -10° C/24h; while more than 98% individuals died at -25° C/24h. Significant differences in the proportion of larval mortality among subzero temperatures were observed for field-collected individuals regardless of sex and date collection (Mann– Whitney U Test, *P* < 0.0001). The percentage of mortality increased significantly from lower than 10% to about 50% with decreasing exposure temperature from -15° C to -20° C) (Mann–Whitney U Test, P < 0.0001) (Figure 2.

The percentage of mortality in both sexes remained below 10% at temperatures higher than the mean supercooling point (Figure 2). After the mean supercooling point was surpassed, a significant increase in mortality (>50%) was observed for individuals from both sexes (Mann–Whitney U Test, P <0.0001) (Figure 2). The curves for the cumulative percentage of individual supercooling points were consistently shifted in concert with the mortality curves (Figure 2).

Discussion

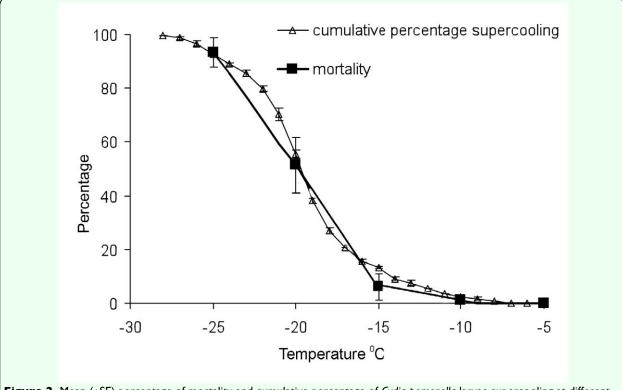
The ability of *C. pomonella* to overwinter has received worldwide attention, (Newcomer 1920; Cory and Sanders 1932; Siegler 1946; Geier 1963; MacPhee 1964; Tomkins et al. 1987; Berankova et al. 1988). Reports of low overwintering mortality (Newcomer 1920; et

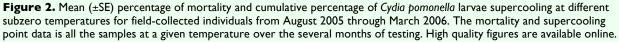
Mortality ± SE (%)		Range (°C)	Mean SCP	n	Comparison	Date
–20°C /24h	-15°C /24h	(Min., Max.)	(°C) ± SE ^a		Comparison	Date
83.3 ± 3.3	63.3 ± 3.3	-23.7, -10.9	-16.37 ± 1.01	15	Female	4 Aug. 2005
86.7 ± 6.7	63.3 ± 3.3	-26.4, -8.2	-16.84 ± 1.55	13	Male	
80.0 ± 4.0	16.0 ± 4.0	-24.2, -8.8	-19.05 ± 0.59	26	Female	29 Sept. 2005
82.5 ± 2.5	0.0 ± 0.0	-23.0, -17.1	-19.83 ± 0.38	20	Male	
40.0 ± 3.3	0.0 ± 0.0	-25.7, 15.9	_21.16 ±0.71	16	Female	27 Oct. 2005
30.0 ± 3.3	0.0 ± 0.0	-25.5, -13.9	-20.50 ± 0.85	18	Male	
36.7 ± 3.3	0.0 ± 0.0	-28.5, -13.9	-22.55 ± 0.65	27	Female	28 Nov. 2005
29.2 ± 4.2	0.0 ± 0.0	-25.4, -12.4	-22.34 ± 1.40	9	Male	
45.8 ± 4.2	0.0 ± 0.0	-26.4, -19.0	-21.50 ± 1.37	8	Female	28 Dec. 2005
31.2 ± 6.3	0.0 ± 0.0	-27.7, -18.9	-22.09 ± 0.90	II	Male	20 Dec. 2003
54.2 ± 4.2	0.0 ± 0.0	-22.8, -10.0	-19.45 ± 1.51	10	Female	29 Jan. 2006
36.7 ± 3.3	0.0 ± 0.0	-22.2, -12.3	-19.06 ± 1.74	8	Male	
50.0 ± 0.0	0.0 ± 0.0	-21.5, -11.1	-19.32 ± 0.68	14	Female	27 Feb. 2006
37.5 ± 2.5	0.0 ± 0.0 0.0 ± 0.0	-22.1, -17.2	-19.51 ± 0.32	15	Male	27 Teb. 2000
57.5 ± 2.5	0.0 ± 0.0		17.51 ± 0.52		. laic	
55.0 ± 5.0	0.0 ± 0.0	-26.8, -6.9	-18.43 ± 1.22	15	Female	31 Mar. 2006
52.5 ± 2.5	3.3 ± 3.3	-21.6, -8.8	-16.78 ± 1.31		Male	

Journal of Insect Science | www.insectscience.org

Yothers and Carlson 1941; Kot 1958; Geier 1963; MacPhee 1964; Sato 1964; Berankova al. 1988) suggest that cold winter temperatures are not an important factor in regulating populations of C. pomonella from one year to the next. In this study, few mortalities were generally observed (<4%) in overwintering larvae collected in samplings during the winter. This high level of cold hardiness in overwintering larvae of C. pomonella might be dependent upon the ability of this insect to increase its cold hardiness (e.g., depress the supercooling point) during winter months, accompanied by the progress of diapause (Minder et al. 1984; Neven 1999; Khani et al. 2007). Our results indicate that the supercooling point of C. pomonella, as with other freeze-intolerant insects, significantly changes with the season. The mean supercooling point for field collected larvae in this study is similar to values previously reported for C. pomonella from the laboratory (Neven 1999) in the

overwintering site in the field (Khani et al. addition. 2007). In it appears that developmental stage and feeding status may also have an effect on the supercooling point estimated mean of this insect. The supercooling point for feeding larvae was considerably higher than values determined for non-feeding stages containing cocooned larvae, overwintering larvae, and pupae of this species. The mean supercooling points for non-feeding stages (i.e., older cocooned larvae, overwintering larvae, and pupae) of C. pomonella remained below -18° C, while the mean supercooling points of the feeding stages (i.e., immature larvae) were warmer than -15° C. This pattern of higher supercooling points feeding in stages compared to the non-feeding stages has been identified previously (Koch et al. 2004; Carrillo et al. 2005; Khani et al. 2007). The low supercooling points of non-feeding stages are generally attributed to the fact that these stages have fewer ice nucleating agents 1999).





Journal of Insect Science | www.insectscience.org

(INAs) compared to the feeding stages (Salt 1953; Leather et al. 1993). Also, the lower supercooling points for field-collected C. pomonella larvae during the winter may be partially attributed to an absence of food in the digestive tract (Lee et al. 1996; Neven Freeze-intolerant insects die when exposed to temperatures at or below the supercooling point, but some die at temperatures above the supercooling point because of chill injury (Lee 1991). However, our previous studies showed that C. pomonella was a chill tolerant insect with less than 5% mortality at 5°C/30d (Khani et al. 2007). In concert with the results of this study, it has been reported that C. pomonella larvae survived in the stored apple fruits for up to three months at 0-4 °C during post harvest conditions (Moffitt and Albano, 1972; Toba and Moffitt, 1991). For C. *pomonella*, the supercooling point appears to be a good indicator of cold hardiness when mortality is assessed after an exposure period of 24h. A high coincidence was observed between the decrease of the supercooling point and the increase of the survival rate in the overwintering larvae. Similar results have been observed for other freeze-intolerant insects; Plodia interpunctella (Hübner) (Carrillo et al. 2005) and Harmonia axyridis (Pallas) (Koch et al. 2004).

According to Bale (1991), freeze-tolerance or intolerance for an organism can be determined by exposing insects to temperatures above and below the mean supercooling point. By comparing the cumulative proportion at which individuals freeze to the rate of mortality at different subzero temperatures one can determine if a species is tolerant or intolerant of freezing (Koch et al. 2004; Carrillo et al. 2005). For C. pomonella, a similar gap between these two curves indicated that mortality occurred at or near larval supercooling point temperatures and that these larvae were freeze-intolerant. Also, the overwintering could not tolerate larvae temperatures lower than the mean supercooling point (e.g -25 °C used in this study) and death after the measuring of the supercooling point indicates that C. pomonella is a freeze-intolerant insect. Findings from this study showed similar trends in association of supercooling point and cold hardiness in overwintering C. pomonella larvae studied in 2004-2005 (Khani et al. 2007). Similar results have been observed for other freeze-intolerant insects (Coulson and Bale 1996: Needham et al. 1996; Jones and Kunz 1997).

The physiological mechanisms underlying the ability of C. pomonella larvae to depress supercooling points to temperatures of $-25^{\circ}C$ is known to some extent. The lowest mean supercooling point observed in the cocooned, non-diapausing larvae (-26.4°C) and in overwintering C. pomonella larvae (-28.5°C) may be partially due to an absence of food in the digestive tract. Neven (1999) suggested that diapause-induced C. pomonella larvae may empty their gut to reduce ice nucleators preparation for diapause initiation. in However, a possible production of antifreeze compounds such as alcohols and sugars also may be involved in the depression of the supercooling point. Neven (1999) also looked at differences in sex with trehalose, but found no difference. The lowest mean supercooling point of field-collected larvae also may corroborate previous observations where C. pomonella were able to depress their supercooling points by accumulation of glycerol as cryoprotectant (Minder et al. 1984). However, our recent study showed that overwintering larvae accumulated trehalose during winter and trehalose content synchronized seasonally with supercooling capacity in overwintering larvae of C. pomonella (Khani et al. 2007).

In this study, C. pomonella populations were studied in their natural habitats. Investigations in the microclimatic conditions experienced by larvae show the importance of the habitat and its role in ensuring survival at low temperatures. Climate change will lead to an improvement in winter survival, however, increased climatic variability might leave insects ill equipped to deal with the altered conditions and consequently increase mortality (Sinclair et al. 2003). Therefore, prediction of direct effects of climate on insects is important. It is clear that freeze avoidance is the most common strategy among insects (Sinclair et al. 2003). Environmental predictability has a larger influence on insect cold hardiness. In an unpredictable environment, freeze avoidance species display low supercooling points irrespective of season. As proposed by Sinclair et al. (2003), species that show prefreeze mortality have a well-developed rapid cold hardening response which enables virtually instantaneous response to unpredictable Therefore, events. the significance of the freeze avoidance strategy and pre-freeze mortality in C. pomonella larvae, which experience unpredictable environments particularly in autumn and spring, could be elucidated.

References

Akrami F. 1984. Diapause of codling moth in east Azerbaijan. *Applied Entomology and Phytopathology* 52: 1–6. (In Persian.)

Bale JS. 1991. Implications of cold hardiness for pest management. In: Lee RE Jr, Denlinger DL, editors. *Insects at Low Lemperature*, pp. 461–498. Chapman and Hall. Bale JS, Harrington R, Clough MS. 1988. Low temperature mortality of the peachpotato aphid *Myzus persicae*. *Ecological Entomology* 13: 121–129.

Barnes MM. 1991. Tortricids in pome and stone fruits. In: Van Der Geest LPS, Evenhuis HH, editors. *Tortricid Pests, Their Biology, Natural Enemies and Control*, pp. 313–327. Elsevier.

Baust JG, Rojas RR. 1985. Insect cold hardiness: facts and fancy. *Journal of Insect Physiology* 31: 755–759.

Berankova J, Bartak M, Kocourek F. 1988. Variability in spring emergence of the overwintering generation of codling moth *Cydia pomonella* (L.). *Acta entomologica Bohemoslovaca* 85: 274–282.

Carrillo MA, Cannon CA, Wilcke WF, Morey RV, Kaliyan N, Hutchison WD. 2005. Relationship between supercooling point and mortality at low temperatures in Indian meal moth (Lepidoptera: Pyralidae). *Journal of Economic Entomology* 98: 618–625.

Cory EN, Sanders PD. 1932. Tests against the overwintering stage of the codling moth. *Journal of Economic Entomology* 25: 566–569.

Coulson SJ, Bale JS. 1996. Supercooling and survival of the beech leaf mining weevil *Rhynchaenus fagi* L. (Coleoptera: Curculionidae). *Journal of Insect Physiology* 42: 617–623.

Denlinger DL. 1991. Relationship between cold hardiness and diapause. In: Lee RE Jr, Denlinger DL, editors. *Insects at Low Temperature*, pp. 174–198. Chapman and Hall.

Dorn S, Schumacher P, Abivardi C, Meyhöfer R. 1999. Global and regional pest insects and their antagonists in orchards: spatial dynamics. *Agriculture, Ecosystems and Environment* 73: 111–118.

Geier PW. 1963. Wintering and spring emergence of codling moth, *Cydia pomonella* (L.) (Lepidoptera: Tortricidae), in southeastern Australia. *Australian Journal of Zoology* 11: 431–435.

Jones SR, Kunz SE. 1997. Importance of supercooling points in the overwintering of the horn fly and stable fly (Diptera: Muscidae). *Journal of Medical Entomology* 34: 426–429.

Khani A, Moharramipour S, Barzegar M. 2007. Cold tolerance and trehalose accumulation in overwintering larvae of the codling moth, *Cydia pomonella* (Lepidoptera, Tortricidae). *European Journal of Entomology* 104: 385–392.

Koch RL, Carrillo MA, Venette RC, Cannon CA, Hutchison WD. 2004. Cold hardiness of the multicolored Asian lady beetle (Coleoptera: Coccinellidae). *Environmental Entomology* 33: 815–822.

Kot J. 1958. Freezing Death of codling moth larvae. Ekologia Polska B 4: 173–176.

Leather SR, Walters KFA, Bale JS. 1993. *The Ecology of Insect Overwintering*, Cambridge University Press.

Lee RE, Costanzo JP, Mugnano JA. 1996. Regulation of supercooling and ice nucleation in insects. *European Journal of Entomology* 93: 405–418. Lee RE Jr. 1991. Principles of insect low temperature tolerance. In: Lee RE Jr., Denlinger DL, editors. *Insects at Low Temperature*, pp. 17–46. Chapman and Hall.

Lee RE Jr., Denlinger DL. 1985. Cold tolerance in diapausing and non-diapausing stages of the flesh fly, *Sarcophaga crassipalpis*. *Physiological Entomology* 10: 309–315.

MacPhee AW. 1964. Cold-hardiness, habitat, and winter survival of some orchard arthropods in Nova Scotia. *Canadian Entomologist* 96: 617–625.

Minder IF, Dudash AV, Chesnek SI. 1984. Seasonal changes in the resistance to cold and the content of glycogen, glycerin and reducing sugars in the body of hibernating larvae of the codling moth (*Laspeyresia pomonella*). *Zoologicheskii Zhurnal* 63: 1355–1362.

Moffitt HR, Albano D. 1972. Effects of commercial fruit storage on stages of the codling moth. *Journal of Economic Entomology* 65: 770–773.

Needham GR, Jaworski DC, Chen C, Lee RE, Chen CP. 1996. Cold-hardiness of a laboratory colony of lone star ticks (Acari: Ixodidae). *Journal of Medical Entomology* 33: 706–710.

Neven LG. 1999. Cold hardiness adaptations of Codling moth, *Cydia pomonella*. *Cryobiology* 38: 43–50.

Newcomer EJ. 1920. Winterkilling of codling moth larvae. *Journal of Economic Entomology* 13: 441–442.

Newcomer EJ. 1936. Effect of cold storage on eggs and young larvae of codling moth.

Journal of Economic Entomology 29: 1123–1125.

Rajabi G, Beheshti ND, Akrami F, Bayatassadi H, Dickler E, Davoudi Z. 1978. Codling moth in Iran. An abstract of results obtained during the years 1975, 1976 and 1977. *Applied Entomology and Phytopathology* 46: 1–54. (In Persian.)

Renault D, Salin C, Vannier G, Vernon P. 2002. Survival at low temperatures in insects: what is the ecological significance of the supercooling point? *CryoLetters* 23: 217–228.

Saeb H. 1994. Bio-ecological investigations on codling moth in the Rasht region. *Journal of Entomological Society of Iran* 14: 17–18. (In Persian.)

Salt RW. 1953. The influence of food on cold hardiness of insects. *Canadian Entomologist* 85: 261–269.

Sato HA. 1964. preliminary report on the response to temperature of the overwintering immature stage of *Carpocapsa pomonella*. *Annual Report of the Society of Plant Protection of North Japan* 15: 113.

Sieber R, Benz G. 1978. The influence of juvenile hormone on the feeding behaviour of last instar larvae of the codling moth, *Laspeyresia pomonella* (Lep., Tortricidae), reared under different photoperiods. *Experientia* 34: 1647–1650.

Siegler EH. 1946. Susceptibility of hibernating codling moth larvae to low temperatures, and the bound-water content. *Journal of Agricultural Research* 72: 329– 340. Sinclair BJ, Vernon P, Klok CJ, Chown SL. 2003. Insects at low temperatures: an ecological perspective. *Trends in Ecology and Evolution* 18: 257–262.

Sømme L. 1982. Supercooling and winter survival in terrestrial arthropods. *Comparative Biochemistry and Physiology* 73A: 519–543.

Sømme L. 1999. The physiology of cold hardiness in terrestrial arthropods. *European Journal of Entomology* 96: 1–10.

Toba HH, Moffitt HR. 1991. Controlledatmosphere cold storage as a quarantine treatment for nondiapausing codling moth (Lepidoptera: Tortricidae) larvae in apples. *Journal of Economic Entomology* 84: 1316– 1319.

Tomkins AR, Penman DR, Chapman RB. 1987. Overwintering of codling moth larvae in an abandoned Canterbury apple orchard. *New Zealand Entomologist* 10: 40–44.

Turnock WJ, Reader PM, Bracken GK. 1990. A comparison of the cold hardiness of populations of *Delia radicum* (L.) (Diptera: Anthomyiidae) from southern England and the Canadian Prairies. *Canadian Journal of Zoology* 68: 830–835.

Watanabe M. 2002. Cold tolerance and *myo*inositol accumulation in overwintering adults of a lady beetle, *Harmonia axyridis* (Coleoptera: Coccinellidae). *European Journal of Entomology* 99: 5–9.

Yokoyama VY, Miller GT. 1989. Response of codling moth and oriental fruit moth (Lepidoptera, Tortricidae) immatures to lowtemperature storage of stone fruits. *Journal of Economic Entomology* 82: 1152–1156.

Yothers MA, Carlson FW. 1941. Orchard observations of the emergence of codling moths from two year- old larvae. *Journal of Economic Entomology* 34: 109–110.

Zachariassen KE. 1985. Physiology of cold tolerance in insects. *Physiological Review* 65: 799–832.